



Overview

The DMD50 Universal Satellite Modem breaks new ground in flexibility, operation and cost. With standards including IESS-308, IESS-309, IESS-310, IESS-315 & DVB-S, and covering data rates up to 52 Mbps, this 1RU duplex modem covers many satellite IP, telecom, video and Internet applications.

The DMD50 provides highly advanced and bandwidth-efficient forward error correction (FEC). Advanced FEC options include Turbo Product Code (TPC) and Low Density Parity Check (LDPC). Legacy support for Viterbi, Trellis, Concatenated Viterbi Reed-Solomon, and Sequential FEC are also included. A complete range of modulation types is supported, including BPSK, QPSK, OQPSK, 8PSK, 8-QAM, and 16-QAM.

Advanced FEC and modulation capabilities are integrated with the revolutionary DoubleTalk® Carrier-in-Carrier® bandwidth compression allowing for maximum state-of-the-art performance under all conditions. This combination of advanced technologies enables multi-dimensional optimization, allowing satellite communications users to:

- · Minimize required satellite bandwidth
- Maximize throughput without using additional transponder resources
- Maximize availability (margin) without using additional transponder resources
- Enable use of a smaller BUC/HPA and/or antenna
- Or, a combination of the above to meet specific mission needs

Typical Users

- Telecom Service Providers
- Internet Service Providers
- Government & Military

Common Applications

- G.703 Trunking
- IP Trunking
- Terminal Communications

Data rates range from 2.4 kbps to 52 Mbps and symbol rates range from 4.8 ksps to 30 Msps. The modem provides a standard EIA-530 / RS-422 serial interface. It can optionally be configured with EIA-613 (HSSI), G.703 (T1/E1/T2/E2 & T3/E3), DVB ASI/SPI and 10/100/1000Base-T Ethernet interfaces. Drop & insert functionality is supported on the G.703 interface. A dual IF interface supports low IF (50-90, 100-180 MHz), and L-Band (950-2050 MHz) frequency ranges. Cost-effective, ultra-high reliable systems are enabled in conjunction with the RCS-11 1:1 redundancy switch, and/or the RCS-20 M:N redundancy switch.

Features

- Standards compliant: IESS-308/309/310/314/315 and optional DVB-S per EN301-210 and EN300-421
- Standard EIA-530 / RS-422 serial data interface
- Interface options include Ethernet 10/100/1000Base-T (GigE), Ethernet 10/100Base-T (Fast Ethernet), HSSI, G.703 T1/E1-T2/E2, G.703 T1/E1-T2/E2 & T3/E3, HSSI & Ethernet 10/100Base-T, HSSI & G.703 T1/E1-T2/E2, HSSI & G.703 T1/E1-T2/E2 & T3/E3, DVB ASI/SPI
- Ethernet flow control & Quality of Service (QoS)
- Integrated DoubleTalk Carrier-in-Carrier
- LPDC, TPC, Viterbi, Reed-Solomon, Trellis, Sequential, DVB-S FEC

- Code configuration, monitor and control features are fully user-programmable
- BPSK/QPSK/OQPSK/8PSK/16-QAM
- 2.4 kbps to 52 Mbps
- 50 to 90 MHz and 100 to 180 MHz IF, and 950 MHz to 2050 MHz L-Band in 1 Hz steps
- Drop and insert (G.703 interface)
- IDR, IBS
- DC input power 48 VDC option
- High-stability reference
- Asynchronous overhead
- Automatic Uplink Power Control (AUPC)



Compatibility

The DMD50 is interoperable with the DMD20, DMD2050, DMD15/15L SLM-5650/5650A, SLM-8650, SLM-7650, SLM-3650/3650A, SDM-300/300A, CLM-9600, CDM-625, CDM-600/600L, CDM-570/570L, CDM-700, CDM-Qx, and OM 73 satellite modems. The DMD50 is compatible with competing modems that are compliant with open network IESS-308/-309-310.

Doubletalk Carrier-In-Carrier

DoubleTalk Carrier-in-Carrier, based on patented "Adaptive Cancellation" technology, allows transmit and receive carriers of a duplex link to share the same transponder space. Figure 1 shows the typical full duplex satellite link, where the two carriers are adjacent to each other. Figure 2 shows the typical DoubleTalk Carrier-in-Carrier operation, where the two carriers are overlapping, thus sharing the same spectrum.

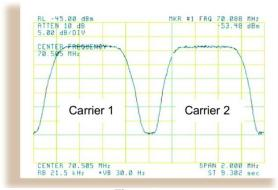


Figure 1

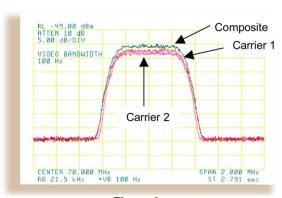


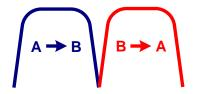
Figure 2

DoubleTalk Carrier-in-Carrier is complementary to all advances in modem technology, including advanced FEC and modulation techniques. As these technologies approach theoretical limits of power and bandwidth efficiency, DoubleTalk Carrier-in-Carrier utilizes advanced signal processing techniques to provide a new dimension in bandwidth and power efficiency.

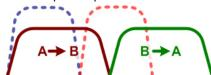
DoubleTalk Carrier-in-Carrier can be used to save transponder bandwidth and/or transponder power thereby allowing successful deployment in bandwidth-limited as well as power-limited scenarios.

The following example illustrates the typical process for implementing DoubleTalk Carrier-in-Carrier in a power-limited scenario:

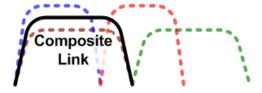
The conventional link is using 8PSK, TPC 3/4:



Switching to LDPC and using a lower code rate – for example 8-QAM, LDPC 2/3 increases the total transponder bandwidth, while reducing the total transponder power:



Now using DoubleTalk Carrier-in-Carrier, the second carrier can be placed over the first carrier – thereby significantly reducing the total transponder bandwidth and total transponder power when compared to the original side-by-side 8PSK, TPC 3/4 carriers:



Carrier-in-Carrier[®] is a Registered Trademark of Comtech EF Data DoubleTalk[®] is a Registered Trademark of Raytheon Applied Signal Technology

Redundancy

Ultra-high reliability redundant configurations are supported in conjunction with Comtech EF Data's RCS-11 and RCS-20 redundancy switches. The RCS-11 can be configured to support 1:1 redundancy for any DMD50 configuration. The RCS-20 provides the same functionality for M:N redundant system architectures.

Flow Control & QoS

Pause Frame flow control is supported on the Ethernet interfaces. QoS is also supported, with both strict priority and fair weighted queuing options.

Specifications

Modulation	BPSK, QPSK, OQPSK, (8PSK, 8-QAM and 16-QAM optional)				
IF Tuning Range	50 to 90 and 100 to180 MHz in 1 Hz steps 1 Hz steps				
L-Band Tuning Range	950 to 2050 MHz in 1 Hz steps				
Impedance	IF: 75 Ohm (50 Ohm optional) L-Band: 50 Ohm				
Connector	BNC: 75 Ohm (50 Ohm optional) SMA: 50 Ohm, L-Band				
Return Loss	IF: 14 db min., L-Band: 10 dB min.				
Output Power	0 to -25 dBm				
Output Stability	IF: ±0.5 dB over frequency and temperature L-Band: ±.5 dB over frequency and temperature				
Output Spectrum	Meets IESS- 308/309/310/DVB-S power spectral mask				
Spurious	-55 dBc In-band (50 to 90 MHz, 100 to 180 MHz, 950 to 2050 MHz) -45 dBc Out-of-band				
On/Off Power Ratio	>60 dB				
Scrambler	CCITT V.35 or IBS (others optional)				
	Viterbi, K = 7: 1/2, 3/4 and 7/8 Trellis: 2/3				
FEC	Turbo Product Code (optional) BPSK 5/16, 21/44 QPSK/OQPSK 21/44, 3/4, 7/8 8PSK/16-QAM 3/4, 7/8 LDPC (optional) BPSK: 1/2 QPSK/OQPSK: 1/2, 2/3, 3/4 8PSK/8-QAM: 2/3, 3/4 16-QAM: 3/4				
FEC Outer Encoder	Turbo Product Code (optional) BPSK 5/16, 21/44 QPSK/OQPSK 21/44, 3/4, 7/8 8PSK/16-QAM 3/4, 7/8 LDPC (optional) BPSK: 1/2 QPSK/OQPSK: 1/2, 2/3, 3/4 8PSK/8-QAM: 2/3, 3/4				
	Turbo Product Code (optional) BPSK 5/16, 21/44 QPSK/OQPSK 21/44, 3/4, 7/8 8PSK/16-QAM 3/4, 7/8 LDPC (optional) BPSK: 1/2 QPSK/OQPSK: 1/2, 2/3, 3/4 8PSK/8-QAM: 2/3, 3/4 16-QAM: 3/4				

Demodulator

	BPSK, QPSK, OQPSK, (8PSK, 8-QAM and 16-QAM				
Demodulation	optional)				
IF Tuning Range	50 to 90 and 100 to180 MHz in 1 Hz steps				
L-Band Tuning Range	950 to 2050 MHz in 1 Hz steps				
Impedance	IF: 75 Ohm (50 Ohm optional)				
	L-Band: 50 Ohm				
Connector	BNC: 75 Ohm (50 Ohm optional)				
	SMA: 50 Ohm, L-Band				
Return Loss	IF: 14 db min., L-Band: 10 dB min.				
Spectrum	IESS-308/309/310/DVB-S compliant				
Input Level	-55 to +10 dBm				
Total Input Power	+20 dBm or +40 dBc (the lesser)				
	Viterbi, K = 7: 1/2, 3/4 and 7/8				
	Trellis: 2 /3				
	Turbo Product Code (optional)				
	BPSK 5/16, 21/44				
	QPSK/OQPSK 21/44, 3/4, 7/8				
FEC	8PSK/16-QAM 3/4, 7/8				
	LDPC (optional)				
	BPSK: 1/2				
	QPSK/OQPSK: 1/2, 2/3, 3/4				
	8PSK/8-QAM: 2/3, 3/4				
	16-QAM: 3/4				
Outer Decoder Options	Reed-Solomon: Intelsat, DVB, Custom (N, K)				
Descrambler	CCITT V.35 or IBS (others optional)				
Acquisition Range	Programmable ± 1 kHz to ± 255 kHz				
Reacquisition Range	Programmable ± 1 Hz to 25 kHz				
Sweep Delay Value	100 ms to 9000 seconds in 100 ms steps				

Plesiochronous Buffer

Size	0 ms to 64 ms
Centering	Automatic on overflow/underflow
Centering Modes	IBS: Integral number of frames IDR: Integral number of multi-frames
Clock	Transmit, external, RX recovered or SCT (internal)

Monitor and Control

Ethernet 10Base-T/Remote RS-485/Terminal RS-232, Web browser

Terrestrial Interfaces

Standard Interface	EIA-530 / RS-422
Optional Interfaces	Ethernet 10/100/1000Base-T (GigE) Ethernet 10/100Base-T (Fast Ethernet) HSSI
	G.703 T1/E1-T2/E2
	G.703 T1/E1-T2/E2 & T3/E3
	HSSI & Ethernet 10/100Base-T
	HSSI & G.703 T1/E1-T2/E2
	HSSI & G.703 T1/E1-T2/E2 & T3/E3
	DVR ASI/SPI

DMD50 Drop and Insert (Optional)

Terrestrial Data	1.544 Mbps or 2.048 Mbps, G.732/733				
Line Coding	AMI or B8ZS for T1 and HDB3 for E1				
Framing	D4, ESF and PCM30 (PCM 30C) or PCM31 (PCM 31C) for E1				
Time Slot Selection	n x 64 contiguous or arbitrary blocks for drop or insert				
D&I Open Network, satellit	e overhead 6.6%				
Time Slots	TS1, 2, 3, 4, 5, 6, 8, 10, 12, 15, 16, 20, 24, 30, 31				
Efficient D&I Closed Netwo	ork, satellite overhead 0.4%				
Time Slots	1-31 Any combination				

IDR/ESC Interface

G.703 T1 (DSX1)	1.544 Mbps, 100 Ohm balanced, AMI and B8ZS
G.703 E1	2.048 Mbps, 75 Ohm unbalanced and 120 Ohm balanced, HDB3
G.703 T2 (DSX2)	6.312 Mbps, 75 Ohm unbalanced and 110 Ohm balanced, B8ZS and B6ZS
G.703 E2	8.448 Mbps, 75 Ohm BNC, unbalanced, HDB3
G.703 E3	34.368 Mbps, 75 Ohm BNC, unbalanced, HDB3

IBS/Synchronous Interface

EIA-530/RS-422	All Rates, differential, clock/data, DCE
RS-232	(DCE up to 200 kbps)

Environmental & Physical

Prime Power	100 to 240 VAC, 50 to 60 Hz, 60 W maximum 48 VDC (optional)
Operating Temperature	0°to +50°C, 95% humidity, non-condensing
Storage Temperature	-20 to 70°C, 99% humidity, non-condensing
Dimensions	1.75" x 19" x 19.25"
(height x width x depth)	(4.45 x 48.26 x 48.89 cm)
Weight	8.0 lbs (3.64 kg)

Available Options

How Enabled	Option			
FAST	Data rates to 20, 52 Mbps			
FAST	8PSK, 8-QAM, 16-QAM			
Hardware / FAST	TPC to 20, 52 Mbps			
Hardware / FAST	LDPC to 20 Mbps			
Hardware / FAST	DoubleTalk Carrier-in-Carrier: 512 kbps – 52 Mbps			
FAST	G.703 drop & insert			
FAST	IBS & IDR			
FAST	Sequential FEC			
FAST	DVB-S			
Hardware	High Stability Reference			
Hardware	10/100/1000Base-T Gigabit Ethernet interface			
Hardware	10/100Base-T Fast Ethernet interface			
Hardware	HSSI interface			
Hardware	G.703 Data interface			
Hardware	ASI/SPI Data interface			
Hardware	-48 VDC prime power option			

BER Performance

Example Modes and Performance

Mod / FEC	Code		Eb/No Guara	anteed (Typical)		Data Rate Range [kbps]
WOO / FEC	Rate	10 ⁻⁵	10 ⁻⁶	10-7	10 ⁻⁸	
			Legacy M	odes		
BPSK VIT	1/2	5.5 (5.1)	6.1 (5.7)	6.7 (6.2)	7.4 (6.8)	2.4 – 14,100
QPSK VIT	1/2	5.5 (5.1)	6.1 (5.7)	6.7 (6.2)	7.4 (6.8)	4.8 – 28,300
QPSK VIT	3/4	6.8 (6.3)	7.6 (7.0)	8.3 (7.7)	8.9 (8.4)	7.2 – 42,400
QPSK VIT	7/8	7.9 (7.2)	8.6 (7.9)	9.3 (8.6)	10.2 (9.4)	8.4 – 49,500
QPSK VIT R-S	1/2	3.8 (3.4)	4.1 (3.6)	4.2 (3.8)	4.4 (4.0)	4.8 – 25,100
QPSK VIT R-S	3/4	5.4 (4.7)	5.6 (4.9)	5.8 (5.1)	6.0 (5.3)	7.2 – 37,700
QPSK VIT R-S	7/8	6.5 (6.0)	6.7 (6.4)	6.9 (6.7)	7.2 (7.1)	7.8 – 44,000
QPSK SEQ	1/2	5.6 (5.1)	5.9 (5.4)	6.3 (5.8)	6.7 (6.2)	4.8 – 2,048
QPSK SEQ	3/4	6.1 (5.6)	6.5 (6.1)	7.0 (6.5)	7.4 (6.9)	7.2 – 2,048
QPSK SEQ	7/8	6.9 (6.4)	7.4 (6.9)	7.9 (7.4)	8.4 (7.9)	8.4 - 2,048
8PSK TRE	2/3	8.2 (6.4)	9.0 (7.2)	9.8 (8.1)	10.4 (8.9)	9.6 – 52,000
8PSK TRE R-S	2/3	6.3 (5.4)	6.5 (5.6)	6.7 (5.8)	6.9 (6.1	8.9 – 52,000
			TPC Mod	des	`	
BPSK TPC	5/16	2.5 (2.3)	2.7 (2.5)	2.9 (2.7)	3.1 (2.9)	2.4 – 8,844
BPSK TPC	21/44	2.7 (2.4)	2.9 (2.6)	3.1 (2.8)	3.3 (3.0)	2.4 – 13.506
QPSK TPC	21/44	2.7 (2.4)	2.9 (2.6)	3.1 (2.8)	3.3 (3.0)	4.8 – 20,000
QPSK TPC	3/4	3.6 (3.2)	3.8 (3.4)	4.1 (3.7)	4.4 (4.0)	7.2 – 20,000
QPSK TPC	7/8	4.2 (3.9)	4.3 (4.0)	4.4 (4.1)	4.5 (4.2)	8.4 – 20,000
ADOK TOO	0/4	6.0 (5.6)	6.3 (5.8)	6.5 (6.0)	6.7 (6.3)	10.8 – 20,000
8PSK TPC	3/4	7.1 (6.7)	7.2 (6.8)	7.3 (6.9)	7.4 (7.0)	20,000 - 52,000
anal Tha	7/0	6.9 (6.5)	7.0 (6.6)	7.1 (6.7)	7.2 (6.8)	12.6 – 20,000
8PSK TPC	7/8	7.3 (6.9)	7.4 (7.0)	7.5 (7.1)	7.6 (7.2)	20,000 - 52,000
40.04M.TD0	0/4	7.0 (6.7)	7.4 (7.1)	7.8 (7.5)	8.2 (7.9)	14.4 – 20,000
16-QAM TPC	3/4	7.5 (7.1)	7.7 (7.4)	7.9 (7.6)	8.3 (8.0)	20,000 - 52,000
16-QAM TPC	7/8	8.0 (7.6)	8.1 (7.7)	8.2 (7.8)	8.3 (7.9)	16.84 – 20,000
		1 /	LDPC Mo	odes		,
BPSK LDPC	1/2	2.0 (1.7)	2.1 (1.8)	2.2 (1.9)	2.3 (2.0)	2.4 - 13.506
QPSK LDPC	1/2	2.0 (1.7)	2.1 (1.8)	2.2 (1.9)	2.3 (2.0)	4.8 – 20.000
QPSK LDPC	2/3	2.3 (2.0)	2.4 (2.1)	25(2.2)	2.6 (23)	6.4 – 20,000
QPSK LDPC	3/4	3.0 (2.6)	3.1 (2.7)	3.2 (2.8)	3.3 (3.0)	7.2 – 20,000
8-QAM LDPC	2/3	4.6 (4.2)	4.7 (4.3)	4.8 (4.4)	4.9 (4.5)	9.6 – 20,000
8-QAM LDPC	3/4	5.6 (5.2)	5.7 (5.3)	5.8 (5.4)	5.9 (5.5)	10.8 – 20,000
16-QAM LDPC	3/4	6.8 (6.2)	6.9 (6.4)	7.0 (6.6)	7.1 (6.8)	14.4 – 20,000





2114 West 7th Street, Tempe, Arizona 85281 USA Voice: +1.480.333.2200 • Fax: +1.480.333.2540 • Email: sales@comtechefdata.com

See all of Comtech EF Data's Patents and Patents Pending at http://patents.comtechefdata.com

See all of Contects Er Data reserves the right to change specifications of products described in this document at any time without notice and without obligation to notify any person of such changes. Information in this document may differ from that published in other Comtech EF Data documents. Refer to the website or contact Customer Service for the latest released product information.