





WAN Optimization: Delivering Fast Broadband QoE

When it comes to Internet access over satellite, high-speed connectivity does not necessarily equate to a fast-broadband user experience like what end users expect when connected to 4G or 5G, wireless or wireline terrestrial networks. To users, a crisp web browsing experience, responsive interaction together and rapid content display speeds are paramount for delivering a good Quality of Experience (QoE).

Due to the nature of the TCP protocol used for delivering Internet content, satellite latency and transmission impairments (packet drops), can negatively impact a user experience regardless of bandwidth capacity. Furthermore, the problem is worsened today through feature-rich web page media content, and inflated file transfer resulting from HD pictures / videos exchanges on social medias together with HD movie streaming. Without optimization, the display of these types of content presents a slow and non-responsive user experience over satellite.

The Solution: Comtech WAN Optimization

To mitigate the adverse effect of satellite latency on file transfer, web browsing and HD media display (video streaming), a Protocol Enhancement Proxy server (PEP) needs to be put in line at both ends of the satellite link to process the user traffic. Such PEP server shall ensure overall QoE is up to user's expectation (broadbandgrade) across all applications (not just file transfer), and all users. That is the role of

Typical Users

- Internet Service Providers (ISPs)
- Mobile Network Operators (MNOs)
 - Satellite Service Providers (SSPs)
- Communication Service Providers (CSPs)

Common Applications

- Satellite Broadband Internet Backhaul (Maritime, Rural, Mobility)
- 4G/LTE/5G Mobile satellite backhaul
- Corporate Networks Internet Access over Satellite (Oil & Gas, Mining, Govt.)

Comtech's WAN Optimization (WANOp) Turbostreaming© solution. Comtech's WANOP uses a unique combination of techniques to deliver both lightning fast file transfer <u>AND</u> a true broadband user experience (QoE) to everyone.

Specific to Comtech's WANOp solution is the focus on Communications Service Providers (CSPs). Technologies to mitigate satellite delay have been around for a while. But solutions used by most vendors today are Layer 3 (IP/Routed) only, have limited performance, and does not support multiple network layers (MPLS, L2 or L3 tunnels). CSPs need large trunks supporting multiple thousands of users, and Layer 2 network services: Layer 2 VLANs or MPLS protocol are the most common approaches for delivering protocol-transparent transport services to other service providers such as ISPs, MNOs, or large corporate VPNs.

This is where Comtech's WANOp solution comes to play: Comtech's WANOp offers a simple, performant, reliable transparent Layer 2 efficient solution, compatible with any protocol mix including MPLS, supporting L2/L3 VPNs with overlapping IP addressing space, 4G/5G cellular backhaul, and scales to very large trunk capacity (1.5 Gbps and beyond with Comtech's HX companion product).

Features

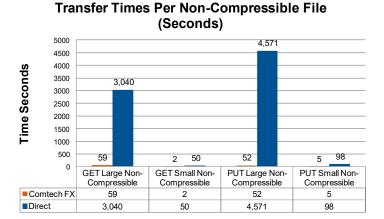
- Turbostreaming© dramatically improves file downloads and web browsing QoE across satellite links, enabling a terrestrial-like fast broadband user experience (>150 Mbps per user TCP session and up to 600 Mbps file transfer across 500ms GEO satellite links)
- DNS caching substantially shortens web page rendering by a factor up to two
- Deliver acceleration across ISP, Layer 2/Layer 3 corporate VPN and mobile (4G/5G) backhaul, Internet access traffic (including overlapping IP addresses)
- 100% end-to-end Layer 2/Layer 3 transparent ("Wire-like" operation: no Layer 3 IP routing information or processing required)
- Jumbo frames and multiple Layer 2 stacks support (VLANs, MPLS)
- Dual stack IPv4 and IPv6 support
- Layer 2/3/4 Quality of Service (QoS) 3 level hierarchical queues with Priority, CIR, MIR settings
- Optional Layer 2-Layer 4 IP traffic generic Header Compression and Packet Aggregation (VoIP/2G/3G IP traffic optimization)
- Optional payload compression: Byte Caching and GZIP compression
- Real-time dynamic traffic shaping with ACM-enabled Comtech EF Data modems (for Ka- or Ku-band satellite links)
- Carrier-grade operation (1+1 system redundancy, line bypass, path redundancy)
- Scalability up to 1.5 Gbps throughput and 200k TCP sessions accelerated
- Simple license-based tiered pricing



Turbostreaming©

Comtech's patented Turbostreaming technology is built around three concepts, ensuring faster content delivery for both <u>small</u> and <u>large</u> objects download through TCP connections, which is quite common on today's typical web pages. Turbostreaming enables a more efficient use of HTS larger satellite link capacity by increasing trunk traffic usage (for a given set of users) <u>by a factor 3 or more</u>.

- TCP Connections Local Acknowledgment: End user (Host) and Server TCP connections are terminated respectively at the remote and hub PEP servers. This enables fast local acknowledgment of the information received and faster connection setup. It also limits re-transmission in case of data loss at either end of the connection (last mile and Internet). Meanwhile, a proprietary protocol suited for satellite transmissions is used on the WAN segment, which mitigates the effect of satellite delay.
- Persistent WAN Connections: combined with TCP SYN/ACK spoofing, it significantly reduces the delivery time of web browsing content.
- WAN TCP Connections Multiplexing:
 Turbostreaming enables multiplexing of large object downloads (or uploads) like HD images/pictures and videos onto parallel WAN connections, effectively



multiplying the speed of these object downloads/uploads across the WAN (available satellite link bandwidth permitting). Combined with expanded TCP window buffer size, Turbostreaming reduces download/upload time of large files by a factor 100.

DNS Caching

DNS caching is an important feature for providing enhanced user QoE across satellite links. A single web page rendering can require access to 50-100 different hosts, which may result in DNS lookup time to represent a significant portion of the web page total download time. Having a DNS Cache server locally at the remote location allows typical time to be reduced by 50% or more. With Comtech's WANOp, the DNS Cache is embedded into the WANOp software, making it unnecessary to have a dedicated DNS Cache server. In addition, Comtech's DNS Cache operates on 4G/LTE mobile backhaul applications, as well as Layer 2 or Layer 3 VPNs (MPLS, GRE, mGRE), unlike external DNS Cache Servers.

Layer 2-3 Transparency

Unlike ISPs, Communications Service Providers (CSPs) essentially provide Layer 1/ Layer 2 connectivity services. They do not control the format or protocol stacks in which the information is being delivered, and they don't necessarily have access to the routing information (IP Layer 3 protocol) of the traffic they carry through their networks. Therefore, CSPs need to ensure full transparency to the Layer 3 routing information of their clients' networks. As such, the CSP client traffic will often be tunneled into one or more Layer 2 protocol stacks:

- One or two VLAN tags (QinQ); VLAN tags could also be used to segregate traffic per remote destination
- MPLS tunnel with one or more stacked labels (used for traffic engineering, segregating traffic per customer or client's destination)
- GRE or mGRE tunnel Laver 3 VPNs

Contrary to most other vendors' PEP implementations, our WANOp "wire-like" operation is fully transparent to the CSP's client traffic, and operate on the different protocol stacks mentioned above, including MPLS:

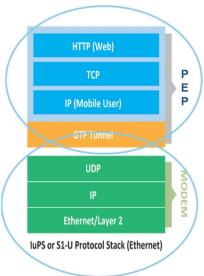
- No Layer 3 IP routing information or configuration is required
- No Layer 2 or Layer 3 dependencies on the CSP or CSP's client networks (transparent bridge function)
- LAN to WAN Layer 2 Layer 3 transparency (protocol headers remain unchanged)

Mobile Traffic: Support of GTP Tunnels and Dual Stack IPv6 and IPv4

4G/LTE and 5G user traffic, as well as 3G Packet Core traffic is not directly accessible above the IP network layer. It is instead encapsulated within another layer called GTP depicted on the right, therefore preventing standard TCP acceleration (PEP) implementation to be applied to that traffic.

The FX WANOp PEP function has the ability to process the GTP layer to get access to and accelerate 3G at the Packet Core level and 4G/LTE or 5G mobile user (TCP) traffic regardless of whether the supporting IP layer (or client IP address) is IP v4 or IPv6. Both standard Internet traffic and 4G/LTE/5G (GTP) access traffic can be accelerated concurrently within the same appliance.


Note: A rapidly increasing numbers of MNOs are using IPv6 for the allocation of IP addresses to the mobile terminals, specifically smart phones, hence the importance of IPv6 support.



LAN/WAN Path Redundancy

When deploying a PEP server solution in-line (for transparency purpose), one of the challenges is to ensure path redundancy between the client's network switches or routers and the transmission network (satellite modems in this case). In order to solve the connectivity issue, the PEP server needs to offer two LAN interfaces, and two WAN interfaces, of which only one is active at any given time. Selection of the active Ethernet interface is done through using port traffic and status monitoring and is compatible with major vendors Layer 2 standard mechanism (Cisco Flex link or EtherChannel for example).

The path redundancy works jointly with the fail to wire (line-bypass) feature in order to ensure continuous service availability (when in line bypass, traffic is passed through, but not accelerated). Both LAN/WAN interface pair are switched into line-bypass in case of system failure. The feature is also available when the units are configured as a 1+1 redundant system.



Front Page evice Info FX-Hub Hostname FX1010-C001-1234 Serial number 7.0.1C.201811151937E4.x86_64 Firmware Version Statistics Status 45% 2 Memory Usage Users CPU Utilization 65% LAN Connections 4 Link throughput (Mbps) Temperature 40 deg LAN port Status Up WAN Port Status Down Acceleration Status Redundancy Status Online

Simple Plug & Play Operation

With the introduction of the v7.x software release, the setup of Comtech's PEP system has been greatly simplified. Only a few parameters need to be configured for basic operation, and key information is displayed in one single screen (see FX NetVue front page display on the left). Advanced configurations menus are available for optional features such as QoS, system redundancy, compression, or for tailoring the local PEP management interface configuration to the service provider's Operations & Management (O&M) control network. Configuration and monitoring functions are available through the system's local GUI, Comtech's NetVue NMS, standard SNMPv2/v3 driver interface, and CLI. Operator access and the management interface is secured through authentication, ACL and encryption (SSH/HTTPS).

QoS and Dynamic Traffic Shaping

The FX provides real-time dynamic traffic shaping on the WAN interface. Traffic shaping consists of a two-step processing, classification and drain. The FX supports many types of classification to allow working with multiple remote locations, multiple users and multiple types of traffic. Classifying can be done per VPN (VLAN tag, IP Subnet), per source/destination IP address, per protocol type, per Layer 4 port number, and per Layer 2 or Layer 3 QoS Label: DSCP, VLAN* p/q and MPLS EXP bits. Priority, CIRs and MIRs can be established at each of the levels of classification.

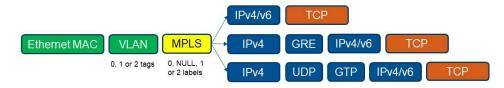
(*) Note: With QinQ traffic, only the outermost VLAN label tag is taken into consideration for QoS purpose.

Draining of the WAN link output queues (or shaping) can be static according to the preset WAN TX link bandwidth value at configuration, or it can be dynamic, with the FX having the ability to regularly poll the associated modem(s) to know the real-time data rate, using a configurable standard SNMP protocol OID. This is quite useful when working with ACM enabled satellite links where the WAN capacity changes rapidly and on a regular basis. Dynamic shaping oh the traffic therefore avoids random packet discards, which are detrimental to applications.



Detailed WANOp Software Feature List

- TCP PEP [Performance Enhancement Proxy]
 - Point-to-point and point-to-multipoint STAR ADC/REM Operation (Remote initiated TCP connection download or upload)
 - Point-to-point and mesh network operation (two-way TCP operation)
 - Local TCP sessions acknowledgement (TCP ACK spoofing)
 - TCP/FTP Turbostreaming proprietary satellite link WAN acceleration protocol
 - Persistent WAN connections (TCP sessions multiplexing equivalent to HTTP-2 protocol)
 - Variable WAN TCP buffer window size per connection automatically adjusted to fit link bandwidth.
 - Supports HTTP, HTTPS, HTTP/2, SSL, FTP and Generic TCP traffic acceleration
- TCP over Laver 3 IP acceleration
 - Support of TCP over GTP protocol acceleration (5G/4G/LTE access S1-U and 3G packet core luPS/Gn- interfaces)
 - Support of TCP over GRE and mGRE protocol acceleration (Layer 3 IP VPN)
 - Support TCP over concurrent dual stack IPv4/IPv6 acceleration
- Support L2/L3 VPNs and MNOs concurrent overlapping IP addressing space
- DNS Caching (including GTP and GRE encapsulated tunneled traffic)
- Full Layer-2 (L2) LAN-WAN transparency (transparent bridging) with L2/L3 QoS information preservation (VLAN p bits, EXP bits, DSCP field)
- One-touch network operation (No L2/L3 network information required or configuration)
- Multiple L2/L3protocol stacks combination acceleration support (non-encrypted)
 - VLANs (single tag)
 - QinQ (two VLAN tags)
 - MPLS (zero [NULL], one or two labels, per direction)



- Jumbo Ethernet Frame support (up to 9,000 bytes MTU) on WAN and LAN
- Standard to Jumbo frame/packets size conversion (LAN to WAN), to minimize packet overhead and PPS processing on WAN
- 3 Tier Layer 2/3/4 QoS
 - Per VPN (outermost VLAN tag gbits, outermost IP header subnet)
 - Per source / destination (IP SA/DA)
 - Per QoS label (VLAN p bits, MPLS EXP bits, DSCP field)
 - Per Protocol type
 - Per port number
- Dynamic shaping
 - Based on modem real-time baseband capacity (MODCOD, Symbol-rate)
- Optional traffic optimization and compression:
 - Layer- 2 to Layer 4 protocols Header Compression and Packet Aggregation (HC/PA) 1
 - Generic Packet Payload Compression (GZIP) 1
 - FTP file transfer payload compression (GZIP) and Byte Caching (Block mode) traffic optimization
- HA (High Availability)
 - Automatic hardware fail-to-wire (line-bypass)
 - Optional 1+1 system redundancy (in-line)
 - 1+1 hot swap power supplies (Optional on FX1010c; Not available on FX1005e)
 - Dual path (LAN/WAN) connectivity (for path redundancy) available on FX-1010c, FX-5020c, and FX-6020c
- Support TCP acceleration software Bypass (Filtering per flow, SA/DA, IP subnet or all TCP traffic)
- · Traffic, PEP and DNS Cache Statistics
- Passive Traffic Monitoring (using Wireshark traffic capture)
- Management and Operation
 - Secured console and remote operator access (Operator Name, Password and White list)
 - Supported management interfaces: Web GUI (HTTP/HTTPS), Menu driven console (Telnet or SSH), SNMPv3
 - SNMP and MIBs are available for 3rd party NMS access and control.
 - Simple "one touch" configuration
 - Secured Out-of-band management interface
 - Network traffic statistics
 - Comtech NetVue operation (configuration, supervision)
 - Real-time LAN/WAN traffic capture (using standard PCAP format, readable by Wireshark software tool

Note (¹): Header/Payload compression [HC/PC] is an optional feature and does not apply onto the TCP accelerated traffic. Use of the HC/PC feature may reduce the specified performances of TCP acceleration traffic processing (maximum number of TCP sessions accelerated, and/or, overall traffic throughput). Please, contact your Comtech's representative for more information.

Specifications

Model	FX-1005e	FX-1010e
Form Factor	1RU	1RU
Weight	2.0 lbs. (1.2kg)	12 lbs (5.6 kg)
	1.73" x 9.09" x 7.87"	1.73" x 17.0" x 12.0"
Dimensions (H x W x D)	(44 x 231 x 200 mm)	(44 x 432 x 305 mm)
Nb Ethernet ports	6 x GE RJ45	4 or 6 x GE RJ45
	(2xLAN, 2xWAN, MGT, AUX)	(2xLAN, 2xWAN, MGT, AUX)
Nb ports Line bypass (fail to wire)	2	1 or 2
Path Redundancy (LAN, WAN)	Yes	Yes
Rack Mount Kits	Optional (table top default)	Built-in
Traffic processing capacity in Mb/s*** (aggregated throughput TX+RX)	140	140
Licensing Tier* (in number of client TCP sessions accelerated)	2k, 4k, 10k, 20k	2k, 4k, 10k, 20k
Power Supply - UL Approved, FCC Compliant	Auto (100V-240V) AC Power with 40W external power supply Power consumption: 25W	Redundant Hot Swap DC or AC Power consumption: 70W
	FCC Part 15 Subpart B	FCC Part 15 Subpart B
Power Supply Safety/EMC Certifications	Europe/CE Mark	Europe/CE Mark
	ROHS, UL (CA, US)	ROHS, UL (CA, US)
MTBF (non-redundant/without failsafe)	11.1 years	10.1 years
Environmental (values at sea level)	Operating temp 0 - 40°C	Operating temp -20 - 60°C
	Storage temp -20 to 70°C	Storage temp -20 to 70°C
	Operating relative humidity	Operating relative humidity
	5 - 90% (non-condensing)	5 - 90% (non-condensing)

Model	FX-5020c	FX-6020c
Form Factor	1RU	1RU
Weight	15.5 lbs (7 kg)	15.5 lbs (7 kg)
	1.7" x 17.2" x 16.9"	1.7" x 17.2" x 16.9"
Dimensions (H x W x D)	(43 x 437 x 429 mm)	(43 x 437 x 429 mm)
Nb Ethernet ports	6 x GE RJ45	6 x GE RJ45
	(2xLAN, 2xWAN, MGT, AUX)	(2xLAN, 2xWAN, MGT, AUX)
Nb ports Line bypass	2	2
(fail to wire)		
Path Redundancy (LAN, WAN)	Yes	Yes
Rack Mount Kits	Built-in	Built-in
Traffic processing capacity in Mb/s**	800	1,500
(aggregated throughput TX+RX)		
Licensing Tier* (in number of client TCP sessions accelerated)	10k, 20k, 40k, 60k, 100k	20k, 40k, 60k, 100k, 150k, 200k
	Hot Swap 1+1 AC Power Supplies	Hot Swap 1+1 AC Power Supplies
Power Supply - UL Approved, FCC Compliant	(100V-240V)	(100V-240V)
The state of the s	Power consumption: 400W	Power consumption: 400W
	FCC Part 15 Subpart B	FCC Part 15 Subpart B
Power Supply Safety/EMC Certifications	Europe/CE Mark	Europe/CE Mark
	ROHS, UL (CA, US)	ROHS, UL (CA, US)
MTBF (non-redundant/without failsafe) [years]	6.2	6.2
	Operating temp 10 - 35°C	Operating temp 10 - 35°C
Environmental (values at sea level)	Storage temp -40 to 70°C	Storage temp -40 to 70°C
	Operating relative humidity	Operating relative humidity
	8 - 90% (non-condensing)	8 - 90% (non-condensing)

Notes:

- (*) The appliance does not limit the traffic throughput or number of TCP sessions based on license. Instead, traffic (or rather client TCP initiated sessions) in excess of the allocated license are simply pass through un-processed (not accelerated), within the limit of the appliance traffic forwarding capabilities.
- (**) TCP Acceleration only (without Header/Payload Compression)



2114 West 7th Street, Tempe, Arizona 85281 USA

Voice: +1.480.333.2200 ● Fax: +1.480.333.2540 ● Email: sales@comtechefdata.com